Diesel Generator set KTA50 series engine



> Specification sheet 1000kVA - 1675kVA 50Hz 1120kW - 1545kW 60Hz



Our energy working for you.™

Description

This Cummins® Power Generation commercial generator set is a fully integrated power generation system, providing optimum performance, reliability, and versatility for stationary standby, prime power, and continuous duty applications.



This generator set is available with CE certification.

2000/14/EC

All enclosed products are designed to meet or exceed EU noise legislation 2000/14/EC step 2006.

IS08528

This generator set has been designed to comply with ISO8528 regulation.



This generator set is designed in facilities certified to ISO9001 and manufactured in facilities certified to ISO9001 or ISO9002.

Features

Cummins® Heavy-Duty Engine - Rugged 4-cycle industrial diesel delivers reliable power, low emissions and fast response to load changes.

Permanent Magnet Generator (PMG) - Offers enhanced motor starting and fault clearing short circuit capability.

Alternator - Several alternator sizes offer selectable motor starting capability with low reactance 2/3 pitch windings; low waveform distortion with non-linear loads, fault clearing short-circuits capability, and class F or H insulation.

Control System - Standard PowerCommand® electronic control provides total system integration including remote start/stop, precise frequency and voltage regulation, alarm and status message display, AmpSentry protection, output metering, auto-shutdown.

Cooling System - Standard integral set-mounted radiator system, designed and tested for rated ambient temperatures, simplifies facility design requirements for rejected heat.

Enclosures - Optional weather-protective and soundattenuated enclosures are available.

Warranty and Service - Backed by a comprehensive warranty and worldwide distributor network.

	Standby Rating		Prime Rating		Emissions Compliance	Datasheet	
Model	50Hz kVA (kW)	60Hz kW (kVA)	50Hz kVA (kW)	60Hz kW (kVA)	TA Luft - EU Stage	50Hz	60Hz
C1100 D5e	1100 (880)	N/A	1000 (800)	N/A	2g TA Luft	DS43-CPGK	N/A
C1400 D5	1400 (1120)	N/A	1250 (1000)	N/A	N/A	DS44-CPGK	N/A
C1400 D5e	1400 (1120)	N/A	1250 (1000)	N/A	2g TA Luft	DS45-CPGK	N/A
C1675 D5	1675 (1340)	N/A	1400 (1120)	N/A	N/A	DS46-CPGK	N/A
C1675 D5A	1675 (1340)	N/A	1500 (1200)	N/A	N/A	DS47-CPGK	N/A
C1250 D6	N/A	1270 (1588)	N/A	1120 (1400)	N/A	DS84-CPGK	N/A
C1500 D6	N/A	1545 (1931)	N/A	1286 (1608)	N/A	DS85-CPGK	N/A



Our energy working for you.™





Generator Set Specifications

Governor Regulation Class	ISO8528 G2	
Voltage Regulation, No Load to Full Load	± 1%	
Random Voltage Variation	± 1%	
Frequency Regulation	Isochronous	
Random Frequency Variation	±0.25%	
EMC Compatibility	BS EN 61000-6-4 / BS EN 61000-6-2	

Engine Specifications

Design	4 cycle, in line, turbo Charged and after-cooled		
Bore	158.8 mm (6.25 in.)		
Stroke	158.8 mm (6.25 in.)		
Displacement	50 liter (3067in.3)		
Cylinder Block engine	Sixteen-cylinder vee formation, direct injection, four-cycle diesel		
Battery Capacity	1800 amps at ambient temperature 32°F (0°C)		
Battery Charging Alternator	55 amps		
Starting Voltage	24-volt, negative ground		
Fuel System	Direct injection		
Fuel Filter	Dual spin on paper element fuel filters with standard water separator.		
Air Cleaner Type	Dry replaceable element		
Lube Oil Filter Type(s)	Spin-on paper element full flow and bypass lube oil filters.		
Standard Cooling System	104°F (40 °C) ambient radiator,		

Alternator Specifications

Design	Brushless, 4 pole, drip proof revolving field
Stator	2/3 pitch
Rotor	Direct coupled by flexible disc
Insulation System	Class H
Standard Temperature Rise	
Exciter Type	PMG (Permanent Magnet Generator)
Phase Rotation	A (U), B (V), C (W)
Alternator Cooling	Direct drive centrifugal blower fan
AC Waveform Total Harmonic Distortion	No load < 1.5%. Non distorting balanced linear load < 5%
Telephone Influence Factor (TIF)	<50 per NEMA MG1-22.43
Telephone Harmonic Factor (THF)	No load < 1.5%. Non distorting balanced linear load < 5%

Available Voltages

50Hz Line - Neutral / Line - Line		60Hz Line - Neutral / Line - Line	
• 220/380	• 1905/3300	• 219/380	• 2400/4160
• 230/400	• 3640/6300	• 254/440	• 7200/12470
• 240/415	• 3810/6600	• 277/480	• 7620/13200
• 254/440	• 6350/11000	• 347/600	• 7970/13800

Generator Set Options

Engine

- Heavy Duty air filter
- Water jacket heater 220/240 v

Cooling

• Antifreeze 50/50 (Ethylene glycol)

Enclosure

• High-Cube 40ft Container

Alternator

- Alternator heater
- High humidity isolation
- Exciter voltage regulator (PMG)

Control Panel

PCC3100

- 3 pole Main Circuit Breaker
- 4 pole Main Circuit Breaker

Warranty

- 5 years for Standby application
- 2 years for Prime application

Silencer

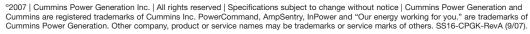
- 9 dB attenuation critical silencer
- 25 dB residential delivered loose



*Note: Some options may not be available on all models – consult factory for availability.

Our energy working for you.™

www.cumminspower.com





Control System - PCC2100

The PowerCommand™ 2100 Control is a microprocessor-based generator set monitoring, and control system. The control provides an operator interface to the genset, digital voltage regulation, digital governing and generator set protective functions.

The PowerCommand™ 2100 generator set control is suitable for use on a wide range of generator sets in nonparalleling applications.

The PowerCommand™ Control can be configured for any frequency, voltage and power connection configuration from 120 to 600VAC for for 50Hz or 60Hz operation.

Power for the control is derived from the generator set starting batteries. The control functions over a voltage range from 8VDC to 35VDC.

Major Features

- 12 or 24 VDC Battery Operation.
- Digital Engine Speed Governing (optional) to provide isochronous frequency regulation.
- Digital Voltage Regulation with 3-phase sensing.
- AmpSentry[™] Protection for true alternator overcurrent protection.
- Digital AC Output Metering with Optional Analog Metering.
- Battery Monitoring System to sense and warn against a weak battery condition.
- Digital Alarm and Status Message Display.
- Generator set Monitoring: Displays status of all critical engine and alternator generator set functions.
- Smart Starting Control System: Integrated fuel ramping to limit black smoke and frequency overshoot.

Control System

Includes all functions to locally or remotely start and stop, and protect the generator set.

Control Switch - RUN/OFF/AUTO

OFF Mode - the generator set is shut down and cannot be started.

RUN mode the generator set will execute its start sequence.

AUTO mode, the generator set can be started with a start signal from a remote device.

LED Indicating Lamps – includes LED indicating lamps for the following functions:

Generator set running

Not-in-auto mode

Common warning

Five LED indicating lamps that are configurable for

colour and function

Low oil pressure warning

High engine temperature warning

Low oil pressure shutdown Overspeed shutdown

Fail to start

Emergency Stop Switch. Immediate shut down of the generator set on operation.

Base Engine Protection:

Overspeed shutdown Low Oil Pressure Warning / Shutdown High Engine Temperature Warning / Shutdown Underspeed / Sensor Fail Shutdown Fail to Start / Fail to Crank Low / high battery voltage

Options

Analog AC Metering Panel
Key Type Mode Selector Switch
Exhaust Temperature Monitoring
PowerCommand Network
CAN Engine Interface (Optional on Some Models)
Refer to the PowerCommand Controls Technical Bulletin
for detailed information (S1409d)









Ratings Definitions

Emergency Standby Power (ESP):

Applicable for supplying power to varying electrical load for the duration of power interruption of a reliable utility source. Emergency Standby Power (ESP) is in accordance with ISO 8528. Fuel Stop power in accordance with ISO 3046, AS 2789, DIN 6271 and BS 5514.

Limited-Time running Power (LTP):

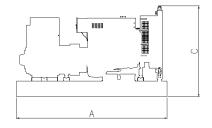
Applicable for supplying power to a constant electrical load for limited hours. Limited Time Running Power (LTP) is in accordance with ISO 8528.

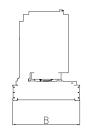
Prime Power (PRP):

Applicable for supplying power to varying electrical load for unlimited hours. Prime Power (PRP) is in accordance with ISO 8528. Ten percent overload capability is available in accordance with ISO 3046, AS 2789, DIN 6271 and BS 5514.

Base Load (Continuous) Power (COP):

Applicable for supplying power continuously to a constant electrical load for unlimited hours. Continuous Power (COP) in accordance with ISO 8528, ISO 3046, AS 2789, DIN 6271 and BS 5514.





This outline drawing is to provide representative configuration details for Model series only.

See respective model data sheet for specific model outline drawing number.

Do not use for installation design.

Model	Dim "A" mm	Dim "B" mm	Dim "C" mm	Set weight* dry kg	Set weight* wet kg
C1100 D5e	4375	2033	2856	9266	1024
C1400 D5	5105	2000	2238	9099	10075
C1400 D5e	5576	2033	2756	9760	10736
C1675 D5	5690	2033	2330	10324	10626
C1675 D5A	5690	2033	2330	10324	10626
C1250 D6	5105	2000	2238	9009	10075
C1500 D6	5690	2033	2330	10024	10326

^{*}Note: Weights represent a set with standard features. See outline drawings for weights of other configurations.

Cummins Power Generation

Europe, CIS, Middle East and Africa

Manston Park Columbus Ave. Manston Ramsgate Kent CT12 5BF United Kingdom Phone 44 1843 255000 Fax 44 1843 255902

Americas

1400 73rd Avenue N.E. Minneapolis, MN 55432 USA Phone 763 574 5000 Fax 763 574 5298

Asia Pacific

10 Toh Guan Road #07-01 TT International Tradepark Singapore 608838 Phone 65 6417 2388 Fax 65 6417 2399

Our energy working for you.™

www.cumminspower.com

arsiar

