# Diesel Generator set VTA28 series engine



> Specification sheet 640kVA - 825kVA 50Hz 545kW - 603kW 60Hz

Our energy working for you.™



# **Description**

This Cummins® Power Generation commercial generator set is a fully integrated power generation system, providing optimum performance, reliability, and versatility for stationary standby, prime power, and continuous duty applications.



This generator set is available with CE certification.

2000/14/EC

All enclosed products are designed to meet or exceed EU noise legislation 2000/14/EC step 2006.

IS08528

This generator set has been designed to meet or exceed ISO8528 regulation.



This generator set is designed in facilities certified to ISO9001 and manufactured in facilities certified to ISO9001 or ISO9002.

# **Features**

**Cummins® Heavy-Duty Engine** - Rugged 4-cycle industrial diesel delivers reliable power, low emissions and fast response to load changes.

**Permanent Magnet Generator (PMG)** - Offers enhanced motor starting and fault clearing short circuit capability.

**Alternator** - Several alternator sizes offer selectable motor starting capability with low reactance 2/3 pitch windings; low waveform distortion with non-linear loads, fault clearing short-circuits capability, and class H insulation.

**Control System** - Standard PowerCommand® electronic control provides total system integration including remote start/stop, precise frequency and voltage regulation, alarm and status message display, AmpSentry protection, output metering, auto-shutdown.

**Cooling System** - Standard integral set-mounted radiator system, designed and tested for rated ambient temperatures, simplifies facility design requirements for rejected heat.

**Enclosures** - Optional weather-protective and soundattenuated enclosures are available.

**Warranty and Service** - Backed by a comprehensive warranty and worldwide distributor network.

	Standby Rating		Prime Rating		Datasheet	
Model	50Hz kVA (kW)	60Hz kW (kVA)	50Hz kVA (kW)	60Hz kW (kVA)	50Hz	60Hz
565 DFGB	706 (565)	N/A	640 (512)	N/A	DS30-CPGK	N/A
660 DFGD	825 (660)	N/A	750 (600)	N/A	DS31-CPGK	N/A
603 DFGB	N/A	603 (754)	N/A	545 (681)	N/A	DS32-CPGK



Our energy working for you.™





# **Generator Set Specifications**

Governor Regulation Class	ISO8528 G2		
Voltage Regulation, No Load to Full Load	± 0.5%		
Random Voltage Variation	± 0.5%		
Frequency Regulation	Isochronous		
Random Frequency Variation	±0.25%		
EMC Compatibility	BS EN 61000-6-4 / BS EN 61000-6-2		

# **Engine Specifications**

Design	4 cycle, in line, turbo Charged and after-cooled
Bore	139.7mm (5.5in.)
Stroke	152.4mm (6in.)
Displacement	28 liters (1710in.3)
Cylinder Block	Cast iron with replaceable wet cylinder liners, 40°V 12 cylinder
Battery Capacity	660 amps at ambient temperature 32°F (0°C)
Battery Charging Alternator	55 amps
Starting Voltage	24 volt, negative ground
Fuel System	Direct injection
Fuel Filter	Spin on fuel filters with water separator
Air Cleaner Type	Dry replaceable element with restriction indicator
Lube Oil Filter Type(s)	Three spin-on, full flow
Standard Cooling System	122°F (50°C) ambient radiator

# **Alternator Specifications**

Design	Brushless, 4 pole, drip proof revolving field		
Stator	2/3 pitch		
Rotor	Direct coupled by flexible disc		
Insulation System	Class H		
Standard Temperature Rise	125°C @ Standby, 105°C @ Prime		
Exciter Type	PMG (Permanent Magnet Generator)		
Phase Rotation	A (U), B (V), C (W)		
Alternator Cooling	Direct drive centrifugal blower fan		
AC Waveform Total Harmonic Distortion	No load < 1.5%. Non distorting balanced linear load < 5%		
Telephone Influence Factor (TIF)	<50 per NEMA MG1-22.43		
Telephone Harmonic Factor (THF)	<3%		

## **Available Voltages**

50Hz Line - Neutral / Line - Line		60Hz Line - Ne	60Hz Line - Neutral / Line - Line		
• 110/190	• 220/380	• 110/190	• 139/240	• 255/440	
• 115/200	• 230/400	• 115/200	• 220/380	• 277/480	
• 120/208	• 240/416	• 120/208	• 230/380		
• 127/220	• 255/440	• 127/220	• 240/416		

## **Generator Set Options**

## **Engine**

- Heavy Duty air filter
- Water jacket heater 220/240 v

## Cooling

• Antifreeze 50/50 (Ethylene glycol)

## Enclosure

• Sound attenuated canopy

## **Alternator**

- Alternator heater
- Exciter voltage regulator (PMG)

## **Control Panel**

- 3 pole Main Circuit Breaker
- 4 pole Main Circuit Breaker

## Warranty

- 5 years for Standby application
- 2 years for Prime application

## Silonoor

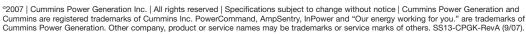
- 9 dB attenuation critical silencer
- 25 dB residential delivered loose



\*Note: Some options may not be available on all models – consult factory for availability.

# Our energy working for you.™

## www.cumminspower.com





# Control System - PCC3100

The PowerCommand™ 3100 Control is a microprocessor-based generator set monitoring, and control system. The control provides an operator interface to the genset, digital voltage regulation, digital governing and generator set protective functions.

The PowerCommand™ 3100 generator set control is suitable for use on a wide range of generator sets in nonparalleling and paralleling applications.

The PowerCommand™ Control can be configured for any frequency, voltage and power connection configuration from 120 to 13,800 VAC for for 50Hz or 60Hz operation.

Power for the control is derived from the generator set starting batteries. The control functions over a voltage range from 8VDC to 35VDC.

## **Major Features**

- Digital Governing and Voltage Regulation, including digital overcurrent fault regulation.
- Digital Voltage Regulation with 3-phase sensing.
- AmpSentry<sup>™</sup> Protection for true alternator overcurrent protection.
- Analog and Digital AC Output Metering.
- Battery Monitoring System to sense and warn against a weak battery condition.
- Digital Alarm and Status Message Display.
- Generator set Monitoring: Displays status of all critical engine and alternator generator set functions.
- Smart Starting Control System: Integrated fuel ramping to limit black smoke and frequency overshoot.
- Advanced Serviceability using InPower<sup>™</sup>, a PC-based software service tool.

## **Control System**

Includes all functions to locally or remotely start and stop, and protect the generator set.

## **Control Switch - RUN/OFF/AUTO**

OFF Mode - the generator set is shut down and cannot be started.

RUN mode the generator set will execute its start sequence.

AUTO mode, the generator set can be started with a start signal from a remote device.

**LED Indicating Lamps** – includes LED indicating lamps for the following functions:

Not-in-auto mode

Common wiring

Shutdown

Phase and scale indication

Fault reset switch. Allows the opperator to reset the control after warning or shutdown

Emergency stop switch - imediately shuts down the generator set operation

## **Base Engine Protection**

Overspeed shutdown Low Oil Pressure Warning / Shutdown High Engine Temperature Warning / Shutdown Underspeed / Sensor Fail Shutdown Fail to Start / Fail to Crank Low / high battery voltage

## **Options**

Integrated PowerCommand Digital Paralleling Controls Key Type Mode Selector Switch Exhaust Temperature Monitoring PowerCommand Network Refer to the PowerCommand Controls Technical Bulletin for detailed information (S1025C-Non-Paralleling / S1005c-Paralleling)









# **Ratings Definitions**

## **Emergency Standby Power (ESP):**

Applicable for supplying power to varying electrical load for the duration of power interruption of a reliable utility source. Emergency Standby Power (ESP) is in accordance with ISO 8528. Fuel Stop power in accordance with ISO 3046, AS 2789, DIN 6271 and BS 5514.

## **Limited-Time running Power (LTP):**

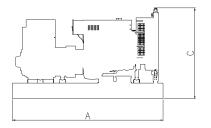
Applicable for supplying power to a constant electrical load for limited hours. Limited Time Running Power (LTP) is in accordance with ISO 8528.

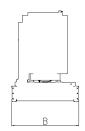
## **Prime Power (PRP):**

Applicable for supplying power to varying electrical load for unlimited hours. Prime Power (PRP) is in accordance with ISO 8528. Ten percent overload capability is available in accordance with ISO 3046, AS 2789, DIN 6271 and BS 5514.

## **Base Load (Continuous) Power (COP):**

Applicable for supplying power continuously to a constant electrical load for unlimited hours. Continuous Power (COP) in accordance with ISO 8528, ISO 3046, AS 2789, DIN 6271 and BS 5514.





This outline drawing is to provide representative configuration details for Model series only.

See respective model data sheet for specific model outline drawing number.

Do not use for installation design.

Model	Dim "A" mm	Dim "B" mm	Dim "C" mm	Set weight* dry kg	Set weight* wet kg
565 DFGB	4047	1608	1942	5491	5760
660 DFGD	4047	1608	2187	5771	6040
603 DFGB	4047	1608	1942	5491	5760

<sup>\*</sup>Note: Weights represent a set with standard features. See outline drawings for weights of other configurations.

# **Cummins Power Generation**

Europe, CIS, Middle East and Africa

Manston Park Columbus Ave. Manston Ramsgate Kent CT12 5BF United Kingdom Phone 44 1843 255000 Fax 44 1843 255902 **Americas** 

1400 73rd Avenue N.E. Minneapolis, MN 55432 USA Phone 763 574 5000 Fax 763 574 5298

## Asia Pacific

10 Toh Guan Road #07-01 TT International Tradepark Singapore 608838 Phone 65 6417 2388 Fax 65 6417 2399

# Our energy working for you.™

## www.cumminspower.com

